

# Product specification

# Getinge Lancer Ultima model 1300 LX

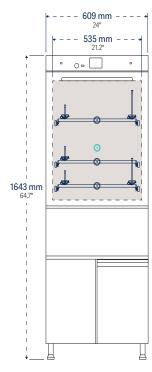


# Getinge Lancer Ultima model 1300 LX

# Product specification

# Basic specifications

Drawings display front and side of unit with door swing allowance.



1430 mm

- Door configuration
   Fold-down door is made of solid 316L stainless steel. Optional View-In-Process (VIP) window provides a view inside the chamber.
- Water per fill
   15 L (4 gal)
- Interior dimensions (w × h × d) 535 × 644 × 520 mm (21" × 25.4" × 20.5")
- Exterior dimensions
   (w × h × d)
   609 × 1643 × 752 mm
   (24" × 64.7" × 29.6")

- Wash programs
   5 presets, 35 custom settings
- Cycle functions
   Wash Temp: 95°C / 203°F
   Drying: Forced-air
   Chamber, Injectors,
   HEPA Filtered
- **Weight** 145 kg (319 lb.)
- Effective chamber volume 180 L (6.4 cu.ft.)
- Load/machine foot 0.5 kN



Getinge Lancer model 1300 LX labware washer; shown with optional View-In-Process (VIP) window.

# General specifications

The Getinge Lancer Ultima series model 1300 LX washer/dryer has been designed to meet and exceed the growing requirements of the laboratory industry for cleaning of glassware. Getinge Lancer Ultima series washers offer the best labware cleaning solutions in the industry, delivering high performance in a compact footprint. Efficient use of water, detergents, and rinsing agents minimizes the environmental impact while energy saving construction lowers total cost of ownership.

Inventory systems are evaluated and designed to solve specific cleaning and drying challenges. The exclusive Prolux programmable microprocessor controller commands a full range of prewash, wash, rinse and drying functions through simple touchscreen menus. The model 1300 LX labware washer offers the convenience of five preset programs for light to heavy loads, while up to 35 more complex programs can be customized as needed to meet specific operational requirements.

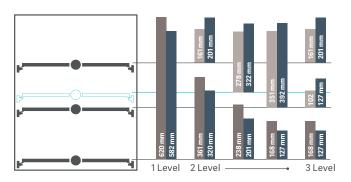
### Features and benefits

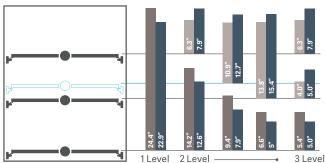
The Getinge Lancer Ultima series model 1300 LX labware washer/dryer includes a suite of features and benefits designed for performance and operator safety.

- The Chamber design and it's continuous gasket improves cleaning ability
- 644 mm high chamber, sanitary 316L, stainless steel to withstand the powerful washing process and aggressive chemicals often required for thorough cleaning.
- Insulated, double-wall construction for thermal and sound protection.
- Unique, proven design enables water circulation at full pressure on all levels, delivering the required mechanical effect for highly efficient washing in all areas of the load.
- User friendly 3.5" color touchscreen provides comprehensible help in resolving problems and allows operators to see machine status from a distance.
- 40 microprocessor controlled programs, of which five are factory preset and 35 can be user-customized (PIN code protected) to suit particular applications or loads.
- PLC microprocessor designed for simplicity, one-touch start and real-time status indicators.
- USB port in front of panel.
- Gaskets and seals in contact with the process water are food grade quality.
- On-board chemical storage drawer takes 2 x 10 L (2 x 2.5 gallons) standard bottles and minimizes handling and exposure.
- Low chemical level detectors and alarms, plus additional storage space.
- Filtered, pulsed hot air is delivered through one turbine for effective drying in and outside of the glassware.
- · Two drying temperature modes (adjusted for calibrated glassware or maximum mode).

# Cleaning performance and safety

# **Loading configurations**





- PST Basic basket
- PSBT Basic basket with spray arm
- IXC / IXL injection racks (long / short jets)

# **Ergonomics**

### **Ergonomic loading configurations**

- Telescoping load-bearing rails permit extension of racks for easy loading.
- All racks are interchangeable between top and bottom wash levels, and among Getinge Lancer Ultima series undercounter models 810 LX, 815 LX and 820 LX, and for freestanding models 910 LX and 1800 LXA.
- The fold-down door creates a platform for proper rack positioning and more comfortable loading and unloading.

# Controller

The Prolux controller is based on a high performance PLC microprocessor designed for simplicity, one-touch start, real-time status indicators and intuitive programming options that permit customization over the range of washer operations. Prolux integrates a suite of menu screens that support digital functions from cycle selection, process monitoring, warning advisories, audible and visual alarms and system communications and data capture.

### **Programs**

The washer is pre-loaded with wash cycles that are generic from the factory that can be modified and adapted at Performance Qualification. Below are the phases that are applicable in the program group which allow modification of parameters like; water to be used, temperature, phase time, dosing amount etc.

- 1-Prewash: Select number of prewashes (0 to 3), duration of prewash (up to 30 minutes), temperature of water (up to 95°C / 203°F) and detergent dosing time. User can select cold, hot or DI water.
- 2-Wash: Select duration of wash (up to 30 minutes), detergent dosing time and temperature of water (up to 95°C / 203°F). User can select cold, hot or DI water.
- 3-Running Water Rinse A: Select number of rinses (0-9), duration of rinse (up to 30 minutes) and temperature of water (up to 95°C / 203°F).
   User can select cold, hot or DI water.
- 4-Acid Rinse: Select duration of rinse (up to 30 minutes), acid dosing time and temperature of water (up to 95°C / 203°F).
   User can select cold, hot or DI water.
- 5-Running Water Rinse B: Select number of rinses (0-9), duration of rinse (up to 30 minutes) and temperature of water (up to 95°C / 203°F).

  User can select cold, hot or DI water.
- 6-DI Rinse: Up to 4, duration of rinse (up to 30 minutes), temperature of water (up to 95°C / 203°F).
   User can select cold, hot or DI water.
- 7-Final Rinse: Duration of rinse (up to 30 minutes), temperature of water (up to 95°C / 203°F).
   If conductivity monitoring is desired, that procedure is made in this phase.
- 8-Drying: Duration of drying (up to 90 minutes) and modes of drying (adjusted at 60°C / 140°F and maximum at 85°C / 185°F).
- 9-Cooling: Duration of cooling (up to 30 minutes).

**Parameters** – Different parameters can be set for each program via control system such as:

- Number of phases for the program (prewash, wash, neutralizing rinse)
- · Duration for each phase
- · Water inlet selection for each phase
- Temperature for prewash, wash, acid rinse,
   DI rinse and final rinse
- · Selection of additive intake
- Drying time
- · Drying mode

A Prolux microprocessor with adjustable programs ensures the model 1300 LX washer control. Up to 40 standard washing programs of which five are factory preset (for chemistry glassware, volumetric flasks, bacteriology / virology glassware and one additional ECO program)\* while others (35) are user-customized. The microprocessor controls all system functions and monitors system operations. Both visual and audible alarms inform operator in case of cycle malfunctions and visual information on real-time process can be displayed.

5

<sup>\*</sup> more information to be found in the user manuals.

# Getinge Lancer Ultima model 1300 LX

# Ordering information

Make your selections:	
= Standard selection = Optional selection	ection
Documentation	
To ensure the correct sets of manuals to be included for model 1300 LX:	Please indicate your requested language for the user manual:
User manuals are available for all EU languages. Installation manuals, service/technical manual, and the spare parts list are all available in English or French only. (Manuals are provided electronically on USB device).	Please check your requested language for installation, service and spare part manual:  English French A copy of the user manual can be provided as an option.  No paper copy of user manual One paper copy of user manual (47020134)
Documentation commissioning	
IQ/OQ documentation and FAT protocol  The model 1300 LX can be tested as per a standard FAT protocol.  No FAT protocol.  Standard FAT protocol without customer (01060194).  Customer attendance at FAT – 1 day standard FAT protocol. No washing test performed (AA90010668).	As an option, the washer can be tested as per a standard FAT protocol. The pre-qualification protocol is performed at the manufacturing facility prior to shipment in accordance with Getinge product protocol.  The prequalification protocol consists of a number of test plans and test result tables.  IQ/OQ documentation and SAT protocol
protocol. No washing test performed (AA90010668)  – Attendance of maximum 2 individuals	The model 1300 LX washer can be tested as per a standard SAT protocol.
	SAT protocol can be provided on customer's site, contact Getinge for information.
	<b>Performance qualification (by others)</b> The performance qualification must be performed by others.

### Language/HMI The panel/HMI includes a multilingual pack. Select your language to be displayed on the HMI: Bulgarian English Greek Lithuanian Romanian Spanish Croatian Estonian Hungarian Maltish Russian Swedish Serbian Czech Finnish Irish Norwegian Turkish Slovakian Danish French Italian Polish Dutch Slovenian German Latvian Portuguese Contact your Getinge representative for another language. **Panel** The model 1300 LX comes as standard with a 3.5" color touchscreen display. **Program selection** Five factory laboratory programs as standard, with 35 user-customized programs available. **Framework** Quality AISI 304 stainless steel framework as standard. **Door selection**

The fold-down door is made of solid 316L stainless steel (only for parts in contact with process water).

As an option, View-In-Process (VIP) window provides a view inside the chamber. With this option, the wash chamber is equipped with one LED lamp mounted through the ceiling to illuminate the chamber for safe operation.

Standard door - Stainless steel door

VIP window and illuminated chamber (90010637)

# **Heating**

The wash process cycle is heated electrically via elements within the chamber sump.

# **Voltage supply**

50 Hertz	60 Hertz
200-208 VAC, 3+PE (90010002)	200-208 VAC, 3+PE (90010075)
220-240 VAC, 3+PE (90010101)	220-240 VAC, 3+PE (90010026)
380-400 VAC, 3N+PE (90010102)	200-208 VAC, 1+PE (90010017)
220-240 VAC, 1+PE (AA90010680)	220-240 VAC, 1+PE (90010025)
380-400 VAC, 3+PE (90010007)	380-400 VAC, 3+PE (90010027)
	480 VAC, 3+PE (90010402)
Emergency stop	
A cycle can be stopped by pushing the emergency	No emergency stop
shutdown button. The 'shutdown' facility enables the user to stop any cycle in progress. The main purpose of the	Emergency stop (AA90010688)
emergency shutdown is an immediate shutdown of all	
media and processing. When the E-stop has been reset, the operator or technician must acknowledge the alarm.	
the operator of teermician must acknowledge the alarm.	
Complete stainless steel hydraulic circ	uit
The hydraulic circuit can be provided in 316L stainless steel.	No complete stainless steel hydraulic circuit in AISI 316L
	The water circulation system (hydraulic circuit) can be provided in 316L stainless steel.  This does not include the main water circulation pump that is made in polyamide (thermoplastic) (01060185).
Water connections	
Up to three (3) water inlets allow different types of water to be	
<ul><li>Cold water</li><li>Hot water (up to 50°C / 122°F)</li></ul>	DI water
_	_
Standard valves  Ust water inlet valve (brees valve) allows water with	Standard valves
Hot water inlet valve (brass valve) allows water with temperature higher than 50°C / 122°F to enter the chamber (01060131).	As an option, low pressure valve + pump kit provides adequate water pressure for DI water supply (01060206).
	As an option, hot demineralized water valve can be provided in stainless steel in lieu of plastic to accommodate highly corrosive DI water. (01060120)
Connections are threaded type (see tables for sizes and const The water hoses (connection to the washer) are supplied with	

Water softener	
The water softener prolongs and improves efficiency in hard water areas.  The model 1300 LX can be fitted with a water softener which softens incoming cold and hot water (maximum of 50°C / 122°F). It includes automatic regeneration after each wash cycle with low salt alarm.	No water softener Water softener (90010328)
Steam condenser	
The condenser removes steam vapor when chamber temperature exceeds 50°C / 122°F and directs condensate to drain.	No steam condernser Steam condenser (90010170)
Chemical storage	
The model 1300 LX has a storage drawer with capacity of two containers, max. dimensions 320 $\times$ 230 $\times$ 200 mm (12.6" $\times$ 9" $\times$	
Level sensors	
Low level sensor will automatically send a low chemical warning to the message screen to alert operators when the chemical reaches the low level in the container.  Controller allows the new cycle to be started, but requires the detergent / acid to be replaced or refilled before another cycle.	Level sensors for European containers dimensions  Level sensors for US/Canadian containers dimensions
Chemical containers are fitted with level sensors to prevent pumping in the absence of liquid. A visual and audible alarm warns in case of lack of chemicals.	
Dosing pumps	
The model 1300 LX is always equipped with two peristaltic pumps (tolerance of ± 15% of volume) for alkaline and acid. It is possible to use up to 3 different chemicals in the washer/dryer.	No extra dosing pump One extra alkaline dosing pump (01060218) One extra acid dosing pump (01060218) Note! Only one additional dosing pump can be selected, alkaline or acid.
Leak and drip protection	
Stainless steel protection tray with handles, positioned in the storage drawer, for easy placement of 2 product tanks of 10 liters	No leak and drip protection  Leak and drip protection (AA02480008).

### Neutralization of the effluent can be performed by adding No effluent neutralization acid in the caustic wash solution just before draining. The Effluent neutralization (90010326) quantity of acid to be injected has to be calculated to ensure the amount of detergent in the wash solution is properly neutralized. It is also possible to neutralize an acid rinse with the same method. Sampling system A sampling valve can be fitted on the sump of the washer No manual sampling valve to perform sampling of the washer water. A sampling Manual sampling valve (90010532) selection in the program stops the washer before each draining phase ("multi-phase" sampling) or before the final rinse draining phase ("final rinse" sampling). The operator can then perform the sampling. The operator acknowledges the sampling and the program resumes. Sampling valve is located on fascia panel (easy accessible without need to open a panel). **Draining** Vertical standpipe; 40 mm (1.5") diameter; 800 to 900 mm (31" to 35") above floor, see page 13 for more information. **Drain cooling** No drain discharge cooldown Effluents are cooled down to reduce temperature to an average of 60°C / 140°F by direct injection of cooling Drain discharge cooldown (90010077) water. **Communication / control** No additional volt free contacts Dry contact: programmable output for external communication / control of external equipment. With volt free contact package (3x) (AA90010666) Volt free contact package for external communication include: · Cycle in process · Alarm activated · Request for purified / demineralized water

Effluent neutralization

### Printer No printer To ensure cycle documentation, information can be printed on an external table printer. The printout gives External table printer with thermic paper. External documented evidence of the cleaning process including printer is delivered with a cable connected on the RS cycle parameters, operator number, time of program plug located on rear panel of machine. (90020001) start, phase duration, probe temperature during each Prerequisite: the option selection RS-232 / Ethernet phase, detergent and acid intake. outputs needs to be selected. RS-232 / Ethernet outputs Serial port for batch report through USB. Without extension and attachment so that the RS-232 / Ethernet ports are located on the backside The RS-232 plug is located on rear panel of washer. of the LAB washer. Multiple data ports include ethernet and RS-232 With extension and attachment so that the connectors. RS-232 / Ethernet ports are located on the backside of the LAB washer (AA90010676) **Network printer** No network printer The model 1300 LX is also equipped with network printer capabilities. Connection for network printer HP (90010633) Connection for network printer Brother (90010634) Prerequisite: the option selection RS-232 / Ethernet outputs needs to be selected. **Control and validation** Chamber temperature probe **Pump pressure** The model 1300 LX is equipped with a The recirculation pump pressure will be measured thanks PT-1000 temperature probe. a pressure sensor, this value will be printed out. No calibration report If the value is lower or higher than the set value an alarm will be raised and the machine will stop the process. With calibration report (90010590) No pump pressure monitoring With pump pressure monitoring (AA90010675) **Flowmeters Conductivity check** Detergent and acid flow rate are individually fitted with a Checks the quality of the wash process by measuring the flowmeter. The device will print out the flow of each line. conductivity of the final rinse water. The obtained value is printed out. If the value is lower or higher than the set value an alarm

GETINGE LANCER ULTIMA MODEL 1300 LX DATE: CUSTOMER / FACILITY: 11

If the value is higher than the set value an alarm will be

raised and the machine will stop the process.

With conductivity check (AA90010673)

Printer option is recommanded.

No conductivity check

will be raised and the machine will stop the process.

With flowmeters for dosing pump 1 and 2

With flowmeters for 3 dosing pumps (9001453)

No flowmeters

(AA90010672)

### Floor anchors No floor anchors All units are supplied with adjustable feet. Additionally, brackets may be provided to secure the unit to the floor. Brackets for anchoring to floor after installation (90010271)**Accessories** Getinge Lancer Ultima kit for Labexia range racks No Getinge Lancer Ultima kit for accessories If you are in possession of LABEXIA range racks, they can be used in new models of the Getinge Lancer Ultima Getinge Lancer Ultima kit for accessories (70270240) series. Quantity: A wheels adapter kit is nevertheless necessary so your racks are completely interchangeable and can be used indifferently in the both ranges of washers LABEXIA/ Getinge Lancer Ultima without another manipulation. **After market options** A conductivity kit can be added at a later stage A low pressure valve + pump kit for DI water can be (AA70050005). added at a later stage - 50 Hertz washer (70040193) Pump pressure monitoring kit can be added at a A low pressure valve + pump kit for DI water can be later stage (AA70050003). added at a later stage - 60 Hertz washer (70040243) An external Impact thermal printer for cycle batch Pump pressure monitoring kit for stainless steel reports and cable can be added at a later stage column can be added at a later stage (AA70050004). (AA70010983). **Preventive maintenance**

Annual preventive maintenance agreements ensure optimum washer performance and extend equipment life. Contact us for details.

# **Utility requirements**

Utility	Characteristic	Connection	Consumption
Water     cold     hot     DI	Pressure: 200 to 600 kPa / 29 to 87 psi Flow: 20 L/min (5.25 gpm) Temperature: Ambient up to 50 °C (122°F)	Male threaded: 20 /27 (¾")	15 L (4 gal) (for each filling or draining phase)
Drain cooling water (if option selected)	Pressure: 200 to 600 kPa / 29 to 87 psi Flow: 20 L/min (5.24 gpm) Temperature: <25°C (< 77°F)	Male threaded: 20 /27 (¾")	20 L/min (5.25 gpm)
Electricity	Voltage: request Frequency: 50/60 Hz	Cable (50 Hz) No cable (60 Hz)	See electrical table
Vapor exhaust	Atmospheric exhaust hood located 300 mm, (12") to 1000 mm (40") above exhaust pipe		80 m3/h
Drain	Fixed standpipe and plumbing trap Height above floor: from 800 (31") to 900 mm (35")	Inner diameter: 40 mm (1½")	Required to handle 40 L/min (10.5 gpm) max temp 95°C (203°F)

# **Electrical**

Voltage and frequency	kW	Full load amps (A / phase)	Amps protection (A)
200-208 VAC, 3+PE 50 Hz	10	29	32
200-208 VAC, 3+PE 60 Hz	10	28	32
200-208 VAC, 1+PE 60 Hz	7	34	40
220-240 VAC, 3+PE 50 Hz	10	26	32
220-240 VAC, 3+PE 60 Hz	10	26	32
220-240 VAC, 1+PE 50 Hz	7	31	40
220-240 VAC, 1+PE 60 Hz	7	31	40
380-400 VAC, 3N+PE 50 Hz	10	15	20
380-400 VAC, 3+PE 50 Hz	10	15	20
380-400 VAC, 3+PE 60 Hz	10	15	20
480 VAC, 3+PE 60 Hz	10	12	16

# **Operating conditions**

Room temperature	5–35°C (41–95°F)
Air humidity	Max 80 % vid 31°C (88°F)
Max surface temperature	50°C (123°F)
Water consumption	15 L/phase (4 gal/phase) (Varies with the load)
Ingress protection	IP21
Heat dissipation	3410 Btu/h, 860 kcal/h
Noise level	≤ 60 dB(A) (According to Machinery Directive 2006/42/EC, on 1 m distance, 1.6 m above the floor, combined propagation in free fields on hard surface.)

# **Technical data components**

### Water circulation system

Design pressure	Max 600 kPa (87 psi)
Operating pressure	200 kPa (29 psi)
Design temperature	120°C (248°F)
Operating temperature	Max 95°C (203°F)

### Circulation pump

Max flow	420 L/min (111 gpm)
Motor	0.75 kW
Material construction	Noryl / hostacom

### Drain pump

Max flow	15 L/min (4 gpm)
Motor	45 W
Material construction	PP

### **Product circulation system**

Flow poristaltic nump	50Hz: (detergent) 232 mL/min (acid) 207 mL/min
Flow, peristaltic pump	60Hz: (detergent) 0.0739 gpm (acid) 0.0547 gpm

### Heater electrical

Heating velocity	4°C/min (39°F/min) (dependent on voltage)
Installed power	400 V: 9 kW, 230 V: 9 kW

### Dryer

Installed power, heaters	2.4 kW
Installed fan motors	80 W

# **Notes**



Getinge is a global provider of innovative solutions for Life Science companies and institutions, operating rooms, intensive care units and sterilization departments. Based on our firsthand experience and close partnerships with Life Science companies, clinical experts, healthcare professionals and medtech specialists, we are improving everyday life for people – today and tomorrow.

This document is intended to provide information to an international audience outside of the US.

