

# ThawSTAR® Automated Cell Thawing System

The Industry Leader in Thawing Technology Experts in safe, automated thawing and advanced transport solutions for your cryopreserved biologics.





## **Customizable Thawing System for Cryobags**

ThawSTAR® CB is an automated thawing system designed to handle large volume 25-1000 mL cryobags. Operated through a user-friendly software interface, the ThawSTAR CB System standardizes and streamlines cell thawing for consistent and reproducible results.

- Modular software interface that allows access control, enforcement of QC procedures, customized thawing algorithms and qualification process guidance
- Works with all major bag manufactures and sizes
- Connectivity with chain-of-custody solutions to eliminate sample tracking errors
- Advanced temperature monitoring with multiple detection points
- Enables near-patient, point-of-care thawing
- Leak-free single use barrier reduces the risk of contamination and positions cryobag for optimal thaw rate



#### ThawSTAR® CB: How it Works

Patented heating technology and sophisticated sensors detect bag temperature for a reliable and reproducible thaw.

The ThawSTAR® CB Thawing System's intuitive touchscreen interface allows users to select the size of their cryobag prior to insertion along with any desired modifications to the thawing parameters. To begin, insert the frozen cryobag into a ThawSTAR® CB Barrier Bag and seal to eliminate risk of contamination. The thaw process is signaled through the touchscreen interface and the drawer of the instrument opens. The frozen cryobag is placed onto the drawer, aligning the ThawSTAR CB Barrier Bag with the drawer guide pins to ensure correct positioning. The user will indicate the bag is in position, the drawer closes and the thawing procedure begins. The progress of the thaw is visible on the face of the touchscreen panel, and upon completion the drawer opens and the thawed cryobag is retrieved. Thawing data is preserved in a memory file and can be downloaded to a USB memory drive for processing.

#### ThawSTAR® CB System

Dimensions (H x W x D)	15.2 x 38.1 x 38.1 cm (6.0 x 15.0 x 15.0 in)
Capacity	One cryobag
Bag size	25 mL - 1000 mL
Bag type	Compatible with all major manufacturers including OriGen® Charter® and Miltenyi®
Thawing time	2-8 minutes (depending on fill volume)

# **Ordering Information**

#### ThawSTAR® Automated Cell Thawing System

AST-900	ThawSTAR® CB Automated Cryobag Thawing System
AST-951	ThawSTAR CB Barrier Bags, 25 mL, 25 per pack
AST-952	ThawSTAR CB Barrier Bags, 50 mL, 25 per pack
AST-953	ThawSTAR CB Barrier Bags, 250 mL, 25 per pack
AST-954	ThawSTAR CB Barrier Bags, 500 mL, 25 per pack
AST-955	ThawSTAR CB Barrier Bags, 750 mL, 25 per pack
AST-956	ThawSTAR CB Barrier Bags, 1,000 mL, 25 per pack



# **Automated Thawing Systems for Cell Therapy Vials**

BioLife Solutions now offers three automated thawing systems for AT-Closed Vials\*: ThawSTAR AT2 for 2.0 mL AT-Closed Vials, ThawSTAR AT6 for 6.0 mL AT-Closed Vials, and ThawSTAR AT10 for 10 mL AT-Closed Vials.

ThawSTAR AT-Closed Vial® Thawing Systems replace unstandardized manual methods such as water bath and hand thawing and can be leveraged early in the R&D phase and scaled into commercial manufacturing and point of care. Contact BioLife Solutions regarding your vial size, vial load, initial vial temperature and desired final thaw state to learn how quickly and easily a dedicated thaw profile can be created for your specific application. BioLife Solutions will adjust the advanced thawing algorithm to provide a consistent and scaleable thawing outcome for your cells that will service your specific cell therapy product through discovery, clinical trials, and point of care.



#### ThawSTAR® AT-Closed Vial® Systems Provide Reproducible Thawing Results

Eliminate human-dependent variability

ThawSTAR AT-Closed Vial System:

- Eliminates the contamination risk of water bath thawing procedures
- Simplifies training of the end-user
- Delivers consistent thawing performance and mitigates a variable process
- Provides specialized support for cells that have a rate-of-thaw to viability correlation

#### **ThawSTAR® AT Transporter: How it Works**

The transporter is comprised of an insulative foam base and lid, and an AT Core that accommodates 2.0 mL 6.0 mL and 10.0 mL AT-Closed Vials.

ThawSTAR® AT Transporter is a portable solution for handling and transporting frozen cell therapy vials from long-term storage in vapor phase liquid nitrogen or in a -80°C freezer to downstream thawing with the ThawSTAR Automated Cell Thawing Instrument.





ThawSTAR® AT2 Instrument

Dimensions (Diameter x Height)	11.0 x 14.5 cm (5.7 x 4.3 in)
Capacity	One 2.0 mL AT-Closed Vial®
Fill volume	0.5 - 2.0 mL
Thawing time	Approximately 3 - 5 minutes
Compliance	CE mark (EMC and Safety), EN 60601-1-2, EN 61010-1, RoHS, WEEE

	ThawSTAR®	AT6	Instrument
--	-----------	-----	------------

Dimensions (Diameter x Height)	11.0 x 14.5 cm (5.7 x 4.3 in)
Capacity	One 6.0 mL AT-Closed Vial®
Fill volume	2.0 - 5.0 mL
Thawing time	Approximately 3 - 6 minutes
Compliance	CE mark (EMC and Safety), EN 60601-1-2, EN 61010-1, RoHS, WEEE



ThawSTAR® AT Transporter

-	

ThawSTAR® AT10 Instrument	
Dimensions (Diameter x Height)	11.0 x 14.5 cm (5.7 x 4.3 in)
Capacity	One 10.0 mL AT-Closed Vial®
Fill volume	4.0 - 8.0 mL
Thawing time	Approximately 3 - 6 minutes
Compliance	CE mark (EMC and Safety), EN 60601-1-2, EN 61010-1, ROHS, WEEE

mawstak at transporter	
Dimensions (L x W x H)	20.0 x 16.0 x 16.0 cm (7.8 x 6.3 x 6.3 in)
Capacity	Six 2.0 mL, 6.0 mL or 10.0 mL AT-Closed Vials*
Dry ice used	~250 g
Holding temperature	<-70°C
Holding time	> 1 hour

# **Ordering Information**

ThawSTAR® Automated Cell Thawing System

AST-650	ThawSTAR® AT2 Automated Cell Thawing Instrument
AST-700	ThawSTAR® AT6 Automated Cell Thawing Instrument
AST-710	ThawSTAR® AT10 Automated Cell Thawing Instrument
AST-701	ThawSTAR® AT Transporter for six 2.0 mL 6.0 mL or 10.0 mL AT-Closed Vials®

# **Automated Thawing System for Cryogenic Vials**

ThawSTAR® Cell Thawing Instrument utilizes patent-pending STAR™ sensing technology to customize the thaw for each vial - whether obtained from liquid nitrogen or -80°C storage.

ThawSTAR® Automated Cell Thawing Instrument features intuitive operation, making integration and standardization easy. Simply insert a frozen cryogenic vial and retrieve it when the vial is gently raised at the end of the thaw cycle, (approximately 2.5 minutes). The small footprint and audio/visual feedback enable use in a cell culture hood with the rest of the workflow. The ThawSTAR Instrument reduces variability in cell preparations by critical control of vial thawing. This serves to remove operator error and day-to-day variations within a site as well as site-to-site variation across multiple clinical centers in a single trial.



#### **ThawSTAR® CFT Transporter: How it Works**

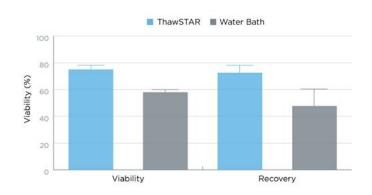
Comprised of an outer insulative foam lid and base, and an internal round CFT2 Core that accommodates up to five 1.8 or 2.0 mL (CFT2), or five 1.5 mL (CFT1.5) cryogenic vials.

Prior to using the ThawSTAR® CFT Transporter, a thin layer of dry ice is added to the bottom of the base. The round CFT2 Core is placed over the dry ice and allowed to equilibrate to dry-ice temperature (approximately 20 minutes). Frozen vial is then extracted from storage and quickly placed into the module. The lid is placed securely on top of the base and all samples are maintained at dry ice temperature until transported to the thawing location.



#### **Performance Data**

Ex-Vivo B Cells: Post-thaw viability and consistency compared to water bath



A total of 6 vials (2 each from 3 donors) containing ex vivo stimulated B cells, were frozen in a -80°C freezer using a CoolCell® cell freezing container and then stored in liquid nitrogen (LN2) for two weeks. One vial from each donor was removed from LN2, placed into a ThawSTAR® CFT2 Transporter and thawed in a ThawSTAR CFT2 Automated Cell Thawing Instrument. The other vial from each donor was removed from LN2 and hand-carried to a water bath. The vials transported and thawed in the ThawSTAR Transport and Thawing System performed better in terms of cell viability and recovery.

- Data generated by UCSF Diabetes Center and Transplant Surgery





ThawSTAR® CFT2 Instrument

Thaws if the tributation	
Dimensions (Diameter x Height)	11.0 x 14.5 cm (5.7 in x 4.3 in)
Capacity	1.8 - 2.0 mL cryogenic vial
Fill volume	0.8 - 1.5 mL
Vial Brand	Compatible with major vial manufacturers
Thawing time	Typically less than 3 minutes
ThawSTAR® CFT2 Transporter	
Dimensions (Diameter x Height)	11.4 x 15.0 cm (4.5 x 6.0 in)
Dry ice used	~1 50 g
Holding temperature	<-70°C
Holding time	> 1 hour

mawsian ci i i sinstiament	ThawSTA	₹° CFT1.	.5 Instrument
----------------------------	---------	----------	---------------

Dimensions (Diameter x Height)	11.0 x 14.5 cm (5.7 in x 4.3 in)
Capacity	1.5 mL cryogenic vial
Fill volume	0.5 - 1.5 mL
Vial Brand	Nalgene® 5000-1020
Thawing time	Typically less than 3 minutes
ThawSTAR® CFT1.5 Transporter	
Dimensions (Diameter x Height)	11.4 x 15.0 cm (4.5 x 6.0 in)
Dry ice used	~1 50 g
Holding temperature	<-70°C
Holding time	> 1 hour

#### **IOPQ Packet for ThawSTAR\* CFT2 System**

Qualification documentation and testing accessories based on GxP industry standards and the GAMP\* 5 methodology.

# COMMAND AND THE PROPERTY OF TH

#### Contents include:

- Comprehensive documentation makes therapeutic cell thawing easy to authenticate
- Testing accessories included with Qualification Packet
- Step-by-Step IOPQ protocol and report templates for thawing in a controlled environment

#### **Ordering Information**

ThawSTAR® Automated Cell Thawing System

AST-600	ThawSTAR® CFT2 Cell Transport and Thawing System, complete
AST-601	ThawSTAR® CFT2 Automated Cell Thawing Instrument
AST-602	ThawSTAR® CFT2 Transporter for up to five 1.8 or 2.0 mL cryogenic vials
AST-614	ThawSTAR® CFT2 IOPQ Packet for ThawSTAR CFT2 System
AST-603	ThawSTAR® CFT2 Confirmation Vials
AST-630	ThawSTAR® CFT1.5 Cell Transport and Thawing System, complete
AST-631	ThawSTAR® CFT1.5 Automated Cell Thawing Instrument
AST-632	ThawSTAR® CFT1.5 Transporter for up to five 1.5 mL cryogenic vials
AST-606	ThawSTAR® Instrument Power Supply and Adapter
AST-611	ThawSTAR Extended Limited Warranty (North America, includes Preventative Maintenance)
AST-613	ThawSTAR Extended Limited Warranty (International, includes Preventative Maintenance)

The ThawSTAR® System is for laboratory research use only. Any intended use for diagnostic purposes, direct transfusion, or in the production of therapeutic product(s) or vaccines(s) may require advance regulatory clearance which is the sole responsibility of the user, as this is not a medical device that has undergone medical device registration, clearance, or approval by the U.S. Food and Drug Administration (FDA), European Union, Health Canada, or the Australian Therapeutic Goods Administration.

# **Low-Capacity Temperature Stability System**

Breakthrough portable solution for handling and transporting valuable frozen biological materials and temperature-sensitive samples, or freezing samples at a collection site.

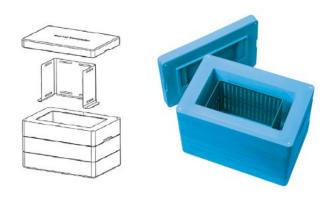
The closed-cell high-density polyethylene foam construction of the lid and base chamber is durable, non-absorbent, and remains comfortable to the touch even when loaded with dry ice and frozen materials. Magnetized lid ensures safe transport of contents. The dry ice retainer or DIR<sup>™</sup> and thermoconductive shelf plate are constructed of aluminum alloy anodized for durability.



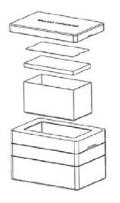
#### **Delivers Reliable Performance**

BioT™ ULT Transporter maintains samples at -50°C for 24 hours and the BioT LN2 Transporter maintains cryogenic temperature at -150°C for approximately 2 hours.

- Ready to use in approximately 10 minutes
- · Lightweight, easy to carry
- Intuitive assembly, durable
- Easy to clean and store



**BioT™ ULT Transporter** is comprised of three parts: magnetized lid, DIR™ dry ice retainer and base chamber. To begin, insert the DIR retainer, flanges down, into the base chamber. Add pelletized dry ice into the cavity between the DIR retainer and the base chamber walls, filling to the top of the DIR retainer. A full load of dry ice is approximately 13 lbs (5.8 kgs). The internal chamber will reach optimal working conditions (<-70°C to -50°C) within approximately 10 minutes and will be ready for use.

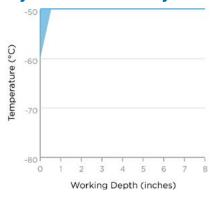




**BioT™ LN2 Transporter** is comprised of five parts: magnetized lid, thermo-conductive basket, thermo-conductive shelf plate, absorbent/baffle pad and base chamber. To begin simply insert the thermo-conductive basket into empty base chamber, followed by the absorbent/baffle pad. Place the thermo-conductive shelf plate into the basket on top of the absorbent/baffle pad. With the addition of LN2, (~ 2.7L) the internal chamber will reach <-150°C within approximately 10 minutes.

Page 8 BioT™ Transporter

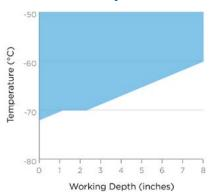
#### Styrofoam Box and Dry Ice: 0.6 Inches Below -50°C

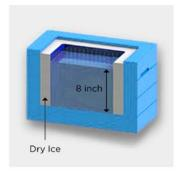




A dry ice-filled Styrofoam box is currently the standard method used for receiving, handling and transporting valuable frozen samples. However, only a 0.6 inch (1.5 cm) high zone above the dry ice stays below -50°C for 2 hours. Worse, at 2 inches (5.0 cm) above the dry ice - the top of a standard 2-inch cryostorage box- the temperature is above -20°C.

#### **BioT™ ULT Transporter: 8.0 Inches Below -50°C**





BioT™ ULT Transporter provides a stable ultra-low temperature (< -70°C to -50°C) work zone 8.0 inches (20.3 cm) deep. Up to 8 standard 2-inch cryostorage boxes will remain safely below -50°C for over 8 hours with the lid open and over 24 hours with the lid closed with one charge of dry ice.

#### **Specifications**

ВіоТтм	ULT	Transporter
--------	-----	-------------

-70°C to -50°C	Lid off: over 8 hours Lid on: over 24 hours
Dimensions (L x W x H)	Internal working area: 29.0 x 16.2 x 20.3 cm (11.4 x 6.4 x 8.0 in) External: 50.8 x 33.8 x 33 cm (20.0 x 13.3 x 13 in)
Amount of dry ice required	5.4 kg (12.8 lb)
Weight empty	3.6 kg (8.0 lb)
Weight with dry ice	9.0 kg (20.8 lb)
Working depth <-50°C	up to 20 cm (8.0 in) from chamber floor
Capacity	8 standard 2-inch cryostorage boxes 18, 250 mL cassettes

#### BioT™ LN2 Transporter

-180°C to -150°C at < 6"	Lid off: 1 - 1.5 hours Lid on: 2 - 2.5 hours
Dimensions (L x W x H)	Internal working area: 36.3 x 19.8 x 17.8 cm (14.3 x 7.8 x 7.0 in) External: 50.8 x 33.8 x 33 cm (20.0 x 13.3 x 13 in)
Amount of LN2 required	~2.7 L to charge unit
Weight empty	4.0 kg (8.8 lbs)
Weight with LN2	6.2 kg (13.6 lbs)
Working depth < -150°C	up to 15.2 cm (6 inches) from floor plate
Capacity	> 6 standard 2-inch cryostorage box- es 24, 250 mL cassettes

#### **Ordering Information**

#### BioT™ ULT Transporter


biot of transporter	
AST-500D	BioT™ ULT Transporter, magnetized lid, DIR™ dry ice retainer and base chamber
AST-500L	BioT™ LN2 Transporter, magnetized lid, thermo-conductive basket, thermo-conductive shelf plate and absorbent pad and base chamber
AST-501D	BioT™ DIR™ Retainer, thermo-conductive dry ice retainer
AST-501L	BioT™ LN2 Basket, thermo-conductive basket, thermo-conductive shelf plate and absorbent pad

BioT™ Transporter Page 9

# **Ultra-Low, High-Capacity Mobile Temperature Stability System**

BioT™ ULT Workstation is a breakthrough solution for handling and transporting valuable temperaturesensitive biomaterials, or freezing samples at collection site.

The dry ice-based BioT™ ULT Workstation provides a secure ultra-low temperature (ULT) -75° to -50°C work area for processing or transporting critical frozen samples. The patent-pending DIR™ cooling insert technology ensures that samples are completely immersed in temperatures below -50°C during the operating period. Requiring minimal dry ice, the chamber equilibrates to -50°C within 30 minutes and continues to cool for over 15 hours with the lid open with a single charge of dry ice.



#### Maintains < -75° to -50°C for 15 hours

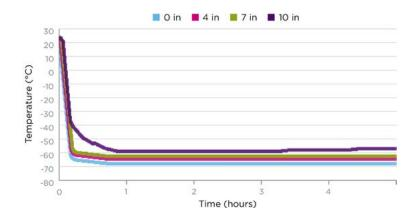
ULT handling and transport for a variety of applications

- Cherry-picking, sorting or other short term handling of critical samples outside a -80°C freezer
- Controlled-temperature transfer of frozen samples within and between facilities
- Transfer of temperature-sensitive materials to long-term storage tanks or automated biobank facilities
- Preparing, labeling or packaging of frozen samples for shipment



#### **Performance Data**

BioT™ ULT Workstation: 10.0 inches below -50°C



BioT™ ULT Workstation equilibrates to <-50°C in less than 30 minutes and entire chamber maintains temperature stability for over 15 hours. Temperature measured at 0 inches (blue), 4 inches (red), 7 inches (green), 10 inches (lavender).

Page 10 BioT™ ULT Workstation

#### BioT™ ULT Workstation

Internal Dimensions (L x W x H)	105.4 x 33.0 x 35.5 cm / 41.5 x 13.0 x 14.0 in
External Dimensions (L x W x H)	152.4 x 71.1 x 44.5 cm / 60.0 x 28.0 x 17.5 in
Hours of <-50°C cooling	Lid open: over 15 hours
Amount of dry ice required	41 kg (90 lb)
Working depth <-50°C	up to 25.4 cm (10 in)

# **Ordering Information**

#### BioT™ ULT Workstation

AST-508	BioT™ ULT Workstation, dry ice based freezing Includes: container base, lid and cart. Temperature
	monitoring and alarm system available upon request.

BioT™ ULT Workstation Page 11

